SkyFoundry

SkySpark® Case Study - Analytics in Action at the University of British Columbia

UBC's Pathway to Driving Value from Big Data

Case Study July 2021

TABLE OF CONTENTS

Analytics and Fault Detection at UBC1
Some Facts About the UBC Campus2
About Energy & Water Services2
Sustainability Initiatives at UBC2
Enter Analytics and Fault Detection & Diagnostics3
Results of UBC Efforts with SkySpark Analytics3
Use Case: Building Benchmarking3
The New Way: Benchmarking with SkySpark 4
The BMS Data Warehouse - Bringing All BMS Data into SkySpark5
Going Beyond the BMS - Moving to a Unified Data Warehouse5
Case Study: DES View - Bringing it All Together6
Applying Analytics to M&V Activities6
Case Study: Aircuity Lab Airflow7
Using Analytics to Identify Opportunities8
Case Study: MOA Reheat Valves9
Today - 5 Years Into UBC's Analytics Journey 10

Analytics and Fault Detection at UBC

In this case study, the University of British Columbia share's their journey of implementing analytics - a process of starting slowly, building value along the way, and generating buy-in across all levels of the organization. It describes a range of analytics use cases at UBC, highlighting how FD&D might bring value to your organization in ways you may not have considered.

To date, almost 100,000 data points have been integrated into UBC's SkySpark system, with data from over 160 buildings, representing over 1.5 million square meters (16 million sq. ft.) of floor space. SkySpark gathers data from UBC's BMS system, the industrial controls managing the 60 MW District Energy System heating plants, the utility metering systems, and more.

Today, SkySpark has become an invaluable part of the conservation group's efforts, generating more than \$10 million per year in recurring savings.

Some Facts About the UBC Campus

The University of British Columbia (UBC) is a public research university with campuses in Vancouver and Kelowna, British Columbia. Established in 1908, UBC is British Columbia's oldest university. The university ranks among the top three universities in Canada. With an annual research budget of \$600 million, UBC funds over 8,000 projects a year. Utility distribution for the entire campus is by provided UBC itself. Some stats:

- 55,000 Students
- 18,000 faculty & staff
- 60,000 daily visitors to campus (pre-COVID)
- 100 buildings
- 500,000m2 (50 million ft2) academic floor space
- 200,000m2 (20 million ft2) residence floor space

UBC is in fact, a small-sized city

About Energy & Water Services

The UBC Energy & Water Services (E&WS) department was created in 2014 to manage utilities across the campus. Half of the department maintains all utilities exterior to buildings; the other half are the Energy Conservation and BMS teams. A key part of the group's mandate is to demonstrate new and innovative energy conservation solutions and strategies.

Sustainability Initiatives at UBC

- Replacement of the original steam system from 1917 with hot water DES. This project took 4 years and cost ~\$100 million
- Addressed ~\$90 million in deferred maintenance on equipment systems
- Installed a Bioenergy facility
 - 6 MWth biomass gasifier
 - 2 MWth/1.5MWe cogeneration engine
- Implemented analytics and FDD across 1.5m m²



Enter Analytics and Fault Detection & Diagnostics

The E&WS group started exploring topic of analytics in 2016. They attended countless webinars and demonstrations by various companies. Based on these research efforts UBC decided to pilot test two options, one of which was SkySpark by SkyFoundry. The project started with a small SkySpark license of 200 points purchased through Yorkland Controls, SkyFoundry's VAD for Canada. The goal was to "just try it out". As you will see, it led to much more than the original test.

Results of UBC Efforts with SkySpark Analytics

What has UBC done with analytics? How has it added value?

The following examples show a range of applications that demonstrate how the university benefitted from the application of analytics.

Use Case: Building Benchmarking

The old way:

Manually download energy data from metering system...

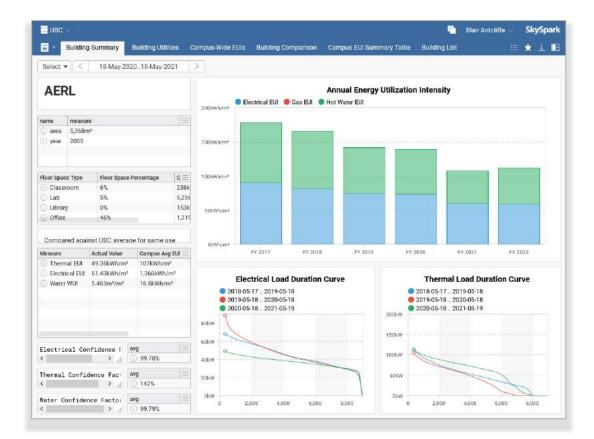
Paste into an excel spreadsheet with a gazillion macros! Painful and inefficient!

	Hoese Hove	Tage Laynue Tra							(Conceptibility Mode) - E								se As
elt -	X Cut			● や・ 戸 Nep T こ 記 王 田 Hope angranet	A.Center • \$ • 9	+ [] L + []] A Con Fore	tional formation atory - Table -	A CONTRACTOR OF A CONTRACTOR A CONTRA	lad Good Columbay - Paul Type			男	n Deter Formet	E Clart	Z	P fiel R Select -	
5	* 10 ×	- A															
1		в	CD E	F	G H	1		*	4	м	N	0	P		Q		R
	eport Data Tabl					to Date (f 9/2018 12:00:00 A	11			I							
	Tennitarap	Buildings.Bio_West	thunchings.chic_West _005 Hot Witr (WWR)	Balalings-Bio, West 095 Multimenty Total (1991)	undergester_Weekt in _DOS Steamt	a Mings. 190_Wost - B _003 Siloan 2	1000gs.500_West 0 _025 Water1	eedings.the_West _923 Water2	Vittatilitie Web) 05 5_NET V Block Demand Real Power Total (kW)	NTAK 250 VRest_00 5.NET Hat Witr (NWN)	Virtusi Zile, West, 00 yi S., NET Rood Exergy Total OxMit	nam.150_AVes(S_NET Stagen1	Loo Vitak ISe V S.NC Shoar	1	satzbe_West S_NET Wakart	5	e West) MET Mora
	33.0100181.30 FM				8.877.763.00	8.00	83,128.01	0.00		2,461.68	3,736,279.13						
<u> </u>	92/07/2018 1.46 PM				8.877.752.00	8.00	43,128,80	0.00		1.461.65	3,738,433.14						
	33/01/2018 2:00 FM				8.877.782.00	8.00	83,428.01	0.00		2,861,72	1,738,585.91						
	\$2/01/2018 2 15 FM				4,877,393.00	8.00	83,129,11	0.00		3,461.77	3,738,346.73						
	82/01/2018 2:30 FM				8,877,783.00	8.00	83,129,41	0.00		2,461.04	3,728,006.15						
	92/01/2018 2:45 FM				6.877.763.00	8.00	83,129.70	0.00		2,461.62	3,738,061,61						
	92/01/2018 2:45 PM 32/01/2018 3:00 PM				5.677,783.00	8.00	83.429.91	0.00	633.45	2,461,62 2,461,97	3,736,061,61						
	92/01/2018 2:45 FM 92/01/2018 3:00 FM 92/01/2018 3:10 FM				\$ 877 783.00 1.877 783.00	8.00 8.00	83,428,04 83,136,41	0.00	633.15	2.461.97	3 736 219.69						
	92/01/2016 2:45 PM 82/01/2016 3:00 PM 92/01/2016 3:15 PM 82/01/2016 3:30 PM				8 877 783 00 8 877 763 00 8 877 763 00	8.00 8.00 8.00	83,428,91 83,136,41 83,136,80	0.00 0.00 0.00	623.15 601.33	2.461.97	3.736.219.69 3.739.401.75						
	92010018245PM 92010018300PM 92010018316PM 92010018330PM 92010018330PM 92010018330PM				8.877.783.00 8.877.703.00 8.877.703.00 8.877.783.00	1.00 1.00 1.00 1.00 1.00	83,128,01 83,136,41 83,136,80 83,136,80	0.00 0.00 0.00 0.00	0 0003.15 0 001.33	2.461.07 2.462.11 2.462.17	3.735.219.69 3.739.481.73 3.738.602.92						
	82012018245 PM 82012018300 PM 82012018310 PM 82012018310 PM 82012018310 PM 82012018238 PM 82012018201820 PM				\$ 877 783 00 \$ 877 763 00 \$ 877 763 00 \$ 877 783 00	1.00 1.00 1.00 1.00 1.00 1.00	83 (28.01 83,136.41 83,136.80 83,136.80 83,131.01 85,131.41	5.00 0.00 0.00 0.00 0.00	0 833.15 0 801.33 0 612.78	2.461.97 2.462.11 2,462.17 2,462.22	3.738.219.69 3.739.481.73 3.738.602.92 3.738.756.11						
	4201/2018 245 PM 1201/2018 340 PM 9201/2018 340 PM 9201/2018 340 PM 9201/2018 245 PM 9201/2018 440 PM 9201/2018 440 PM				1 877 783 00 1 877 783 00 6 877 783 00 1 877 783 00 1 877 783 00 1 877 783 00 1 877 783 00	1.00 1.00 1.00 1.00 1.00 1.00 1.00	83 (28 3) 83 136 41 83 336 80 83 131 01 83 131 01 83 131 41 83 131 81	000 000 000 000 000 000	0 823.15 0 801.33 0 612.78 0 504.25	2.461.97 2.462.11 2.462.17 2.462.22 2.462.20	3.735.215.00 3.735.461.73 3.735.502.92 3.736.756.11 3.735.904.68						
	12010018245 PM 120100183100 PM 12010018310 PM 12010018310 PM 12010018326 PU 12010018300 PM 12010018400 PM 12010018400 PM				8 877 783 200 8 877 785 200	8.00 8.00 8.00 8.00 8.00 8.00 8.00 8.00	83,429,01 81,154,41 83,158,80 83,421,01 83,421,61 83,421,61 83,421,61 83,421,61	500 0.00 0.00 0.00 0.00 0.00 0.00	6 633,15 801,33 6 612,78 9 612,78 9 624,25 9 651,60	2.461.97 2.462.11 2.462.17 2.462.20 2.462.20 2.462.30 2.462.30	3.735.215.60 3.735.461.73 3.738.502.92 3.738,756.11 3.738,904.68 3.746,062.67						
	92010018 245 PM 92010018 340 PM 92010018 340 PM 92010018 350 PM 92010018 245 PM 92010018 240 PM 92010018 450 PM 92010018 450 PM 92010018 450 PM				\$ 877 783 20 1 877 763 20 8 877 783 20 8 877 785 20 8 877 785 20	8.00 8.00 8.00 8.00 8.00 8.00 8.00 8.00	83,428,01 81,134,41 83,138,80 83,421,01 83,421,61 83,421,61 83,121,61 83,121,80 83,121,80 83,121,91	0.00 0.00 0.00 0.00 0.00 0.00 0.00 0.0	0 833,15 0 801,33 0 642,76 0 504,25 0 661,60 0 620,80	2.461.97 2.462.11 2.462.17 2.462.20 2.462.30 2.462.30 2.462.40	3.735.215.89 3.739.481.73 3.738.502.92 3.738.756.11 3.738.204.68 3.744.062.67 3.746.220.27						
	0201021624674 8201021633074 8201021631074 8201021631074 820102163074 8201021647074 8201021643074 8201021643074 8201021643074 8201021643074				1477 783 50 1477 785 50 1477 785 50	8.00 8.00 8.00 8.00 8.00 8.00 8.00 8.00	43, 128,01 41, 138,41 43, 138,60 43, 124,04 43, 124,04 43, 121,61 43, 121,61 43, 121,60 43, 121,91 41, 121,91	000 000 000 000 000 000 000 000 000	6 633,15 801,33 9 642,78 9 554,25 9 661,69 9 625,00 9 627,99	2 461.97 2.462.11 2.462.17 2.462.20 2.462.30 2.462.30 2.462.30 2.462.30 2.462.30 2.462.45 2.462.45 2.462.45 2.462.45 2.462.45 2.462.45 2.462.45 2.462.45 2.462.45 2.462.45 2.462.45 2.462.45 2.462.45 2.462.45 2.462.45 2.462.45 2.462.45 2.462.45 2.462.45 2.462.45 2.462.35 2.462.35 2.462.25 2.462.25 2.462.25 2.462.25 2.462.25 2.462.25 2.462.25 2.462.25 2.462.25 2.462.25 2.462.25 2.462.25 2.462.25 2.462.25 2.462.25 2.462.25 2.462.25 2.462.25 2.462.25 2.462.25 2.462.35 2.462.35 2.462.35 2.462.35 2.462.35 2.462.35 2.462.35 2.462.35 2.462.35 2.462.45 2.462.45 2.462.45 2.462.45 2.462.45 2.462.45 2.462.45 2.462.45 2.462.45 2.462.45 2.462.45 2.462.45 2.462.45 2.462.45 2.462.45 2.462.45 2.462.45 2.462.45 2.462.45 2.462.45 2.462.45 2.462.45 2.462.45 2.462.45 2.462.45 2.462.45 2.462.45 2.462.45 2.462.45 2.462.45 2.462.45 2.462.45 2.462.45 2.462.45 2.462.45 2.462.45 2.462.45 2.462.45 2.462.45 2.462.45 2.462.45 2.462.45 2.462.45 2.462.45 2.462.45 2.462.45 2.462.45 2.462.45 2.462.45 2.462.45 2.462.45 2.462.45 2.462.45 2.462.45 2.462.45 2.462.45 2.462.45 2.462.45 2.462.45 2.462.45 2.462.45 2.462.45 2.462.45 2.462.45 2.462.45 2.462.45 2.462.45 2.462.45 2.462.45 2.462.45 2.462.45 2.462.45 2.462.45 2.462.45 2.462.45 2.462.45 2.462.45 2.462.45 2.462.45 2.462.45 2.462.45 2.462.45 2.462.45 2.462.45 2.462.45 2.462.45 2.462.45 2.462.45 2.462.45 2.462.45 2.462.45 2.462.45 2.462.45 2.462.45 2.462.45 2.462.45 2.462.45 2.462.45 2.462.45 2.462.45 2.462.45 2.462.45 2.462.45 2.462.45 2.462.45 2.462.45 2.462.45 2.462.45 2.462.45 2.462.45 2.462.45 2.462.45 2.462.45 2.462.45 2.462.45 2.462.45 2.462.45 2.462.45 2.462.45 2.462.45 2.462.45 2.462.45 2.462.45 2.462.45 2.462.45 2.462.45 2.462.45 2.462.45 2.462.45 2.462.45 2.462.45 2.462.45 2.462.45 2.462.45 2.462.45 2.462.45 2.462.45 2.462.45 2.462.45 2.462.45 2.462.45 2.462.45 2.462.45 2.462.45 2.462.	3.735.215.89 3.739.461.73 3.738.502.92 3.730,756.11 3.776.204.60 3.744.062.67 3.746.202.77 3.746.220.27 3.746.237.26						
	9201001624674 820100162300744 92010016330744 93010016330744 93010016330744 93010016330744 9201001643074 9201001643074 9201001643074 9201001643074				1477 782 00 1477 783 00 4477 783 00 4477 783 00 1477 783 00 1477 783 00 1477 783 00 1477 785 00 1477 785 00 1477 785 00	120 8.00 8.00 8.00 8.00 8.00 8.00 8.00 8.	82 (28.01 81 136 41 83 136 40 83 137 60 83 137 61 83 137 61 83 137 60 83 137 60 83 137 60 83 137 60 83 137 61 83 137 61 83 132 01	000 000 000 000 000 000 000 000 000 00	0 801.33 0 801.33 0 802.76 0 504.25 0 601.60 0 602.99 0 607.99 0 607.77	2 461.97 3.462.11 2.462.17 2.462.20 2.462.30 2.462.30 2.462.30 2.462.30 2.462.30 2.462.30 2.462.40 2.462.40 2.462.40 2.462.40 2.462.57	3.735.215.09 3.738.401.73 3.738.502.92 3.738,756.11 3.738,766.11 3.744,502.97 3.744.202.97 1.744.207.25 3.744.277.25 3.744.574.08						
	9201021624674 8201021623300744 920102163300744 92010216330744 92010216330744 92010216330744 920102164074 920102164074 920102164074 920102164074 920102164530744				1477 782 50 1477 783 50 4477 783 50 4877 783 50 1477 783 50 1477 783 50 1477 785 50 1477 785 50 1477 785 50 1477 785 50	120 8.00 8.00 8.00 8.00 8.00 8.00 8.00 8.	82 (28.01 81 (38.61) 83 (39.61) 83 (30.61) 83 (30.61) 84 (30.61) 84 (30.61) 84 (30.61) 85 (30.61) 8	0.00 0.00 0.00 0.00 0.00 0.00 0.00 0.0	0 000 100 0 000 00	2 461 37 2 462 11 2 462 20 2 462 20 2 462 30 2 462 30 2 462 30 3 462 40 1 462 57 1 462 57 2 462 60	3 735 215.09 3 739 481 73 3 738 400 93 3 738 746 14 3 738 746 40 3 744 562 57 3 744 562 57 3 744 520 27 1 744 554 555 3 746 556 13						
	9201001624674 820100162300744 92010016330744 93010016330744 93010016330744 93010016330744 9201001643074 9201001643074 9201001643074 9201001643074				1477 782 00 1477 783 00 4477 783 00 4477 783 00 1477 783 00 1477 783 00 1477 783 00 1477 785 00 1477 785 00 1477 785 00	120 8.00 8.00 8.00 8.00 8.00 8.00 8.00 8.	82 (28.01 81 136 41 83 136 40 83 137 60 83 137 61 83 137 61 83 137 60 83 137 60 83 137 60 83 137 60 83 137 61 83 137 61 83 132 01	000 000 000 000 000 000 000 000 000 00	8 603.15 8 601.33 9 612.76 9 612.76 9 614.60 6 620.60 9 627.99 9 627.97 9 622.62 9 627.12	2 461.97 3.462.11 2.462.17 2.462.20 2.462.30 2.462.30 2.462.30 2.462.30 2.462.30 2.462.30 2.462.40 2.462.40 2.462.40 2.462.40 2.462.57	3.735.215.09 3.738.401.73 3.738.502.92 3.738,756.11 3.738,766.11 3.744,502.97 3.744.202.97 1.744.207.25 3.744.277.25 3.744.574.08						
	9201001624674674674674674674674674674674674674674				1 677 763 00 1 877 763 00 1 877 763 00 1 877 783 00 1 877 783 00 1 877 783 00 1 877 785 00 1 877 785 00 1 877 785 00 1 877 785 00 1 877 786 00	8.00 8.00 8.00 8.00 8.00 8.00 8.00 8.00	12 122 01 11 134 41 12 134 41 12 135 80 13 134 01 13 134 01 13 134 01 13 134 01 13 134 01 14 135 01 14 135 01 14 135 01 14 135 02 14 13 132 02 14 13 132 02 14 13 13 13 14 13 13 12 14 13 13 13 14 13 14 14 13 14 14 13 14 14 13 14 14 14 14 14 14 14 14	000 000 000 000 000 000 000 000 000 00	6 533 15 6 501 33 6 504 25 6 504 25 6 504 25 6 504 25 6 507 27 6 502 50 6 577 27 6 502 50 6 577 17 6 502 50 6 571 12 6 571	2.461.97 2.462.11 2.462.20 2.462.20 2.462.30 2.462.45 2.462.45 2.462.45 2.462.45 2.462.45 2.462.45 2.462.65 2.462.65 2.462.65 2.462.65	2 778 218.09 3 738 461 73 3 738 502 02 3 738 502 02 3 738 502 02 1 748 502 02 1 748 502 50 1 748 507 25 1 748 504 05 1 748 504 50 1 748 50						
	92010016 246 PM 82010016 3 300 PM 92010016 3 30 PM 92010016 3 30 PM 92010016 3 30 PM 92010016 3 30 PM 92010016 4 30 PM 92010016 4 30 PM 92010016 4 30 PM 92010016 5 30 PM 92010016 5 30 PM				1477 745 00 1477 745 00	8.00 8.00 8.00 8.00 8.00 8.00 8.00 8.00	42 (22.01 41.1% 41 41.1% 43 41.1% 40 41.1%	1,000 0,000 0,000 0,000 0,000 0,000 0,000 0,000 0,000 0,000 0,000 0,000 0,000 0,000 0,000 0,000 0,000 0,000 0,000 0,000 0,000 0,000 0,000 0,000 0,000 0,000 0,000 0,000 0,000 0,000 0,000 0,000 0,000 0,000 0,000 0,000 0,000 0,000 0,000 0,000 0,000 0,000 0,000 0,000 0,000 0,000 0,000 0,000 0,000 0,000 0,000 0,000 0,000 0,000 0,000 0,000 0,000 0,000 0,000 0,000 0,000 0,000 0,000 0,000 0,000 0,000 0,000 0,000 0,000 0,000 0,000 0,000 0,000 0,000 0,000 0,000 0,000 0,000 0,000 0,000 0,000 0,000 0,000 0,000 0,000 0,000 0,000 0,000 0,000 0,000 0,000 0,000 0,000 0,000 0,000 0,000 0,000 0,000 0,000 0,000 0,000 0,000 0,000 0,000 0,000 0,000 0,000 0,000 0,000 0,000 0,000 0,000 0,000 0,000 0,000 0,000 0,000 0,000 0,000 0,000 0,000 0,000 0,000 0,000 0,000 0,000 0,000 0,000 0,000 0,000 0,000 0,000 0,000 0,000 0,000 0,000 0,000 0,000 0,000 0,000 0,000 0,000 0,000 0,000 0,000 0,000 0,000 0,000 0,000 0,000 0,000 0,000 0,000 0,000 0,000 0,000 0,000 0,000 0,000 0,000 0,000 0,000 0,000 0,000 0,000 0,0000 0,000 0,000000	0 603.15 0 801.33 0 612.76 0 621.60 0 621.60 0 627.99 0 627.	2.461.97 2.462.11 2.462.22 2.462.20 2.462.30 2.462.30 2.462.45 3.462.49 2.462.49 2.462.49 2.462.49 2.462.69 2.462.60 1.462.68	3.735.215.09 3.736.401.73 3.736.00,92 3.738,796.11 3.738,904.60 3.746,905.67 3.746,200.27 3.746,200.27 3.746,254.05 3.746,554.05 3.746,854.70						
	9201201624679 220120162051000 220120163105 220120163105 220120163105 220120163205 22012016450 22012016450 22012016450 22012016450 22012016550 22012016550 22012016550 22012016550 2201201650550				4.877.782.00 4.877.781.00 4.877.781.00 4.877.783.00 4.877.783.00 4.877.785.00 4.877.785.00 4.877.785.00 4.877.785.00 4.877.785.00 4.877.785.00 4.877.785.00 4.877.785.00 4.877.785.00 4.877.785.00 4.877.785.00	100 100 800 800 800 800 800 800 800 800	22,022,01 41,101,41 43,126,40 43,121,01 43,121,01 43,121,01 43,121,01 43,121,01 43,121,01 43,121,01 43,121,01 43,121,01 43,122,01 43,122,01 43,122,01 43,122,01 43,122,01 43,122,01 43,122,01 43,122,01 43,122,01 43,122,01 43,122,01 43,122,01 43,122,01 43,122,01 43,122,01 43,122,01 43,122,01 43,122,01 43,122,01 43,122,01 43,122,01 43,122,01 43,122,01 43,122,01 43,122,01 43,122,01 43,122,01 43,122,01 43,122,01 43,122,01 43,122,01 43,122,01 43,122,01 43,122,01 43,122,01 43,122,01 43,122,01 43,122,01 43,122,01 43,122,01 43,122,01 43,122,01 43,122,01 43,122,01 43,122,01 43,122,01 43,122,01 43,122,01 43,122,01 43,122,01 43,122,01 43,122,01 43,122,01 43,122,01 43,122,01 43,122,01 43,122,01 43,122,01 43,122,01 43,122,01 43,122,01 43,122,01 43,122,01 43,122,01 43,122,01 43,122,01 43,122,01 43,122,01 43,122,01 43,122,01 43,122,01 43,122,01 43,122,01 43,122,01 43,122,01 43,122,01 43,122,01 43,122,01 43,122,01 43,122,01 43,122,01 43,122,01 43,122,01 43,122,01 43,122,01 43,122,01 43,122,01 43,122,01 43,122,01 43,122,01 43,122,01 43,122,01 43,122,01 43,122,01 43,122,01 43,122,01 43,122,01 43,122,01 43,122,01 43,122,01 43,122,01 43,122,01 43,122,01 43,122,01 43,122,01 43,122,01 43,122,01 43,122,01 43,122,01 43,122,01 43,122,01 43,122,01 43,122,01 43,122,01 43,122,01 43,122,01 43,122,01 43,122,01 43,122,01 43,122,01 43,122,01 43,122,01 43,122,01 43,122,01 43,122,01 43,122,01 43,122,01 43,122,01 43,122,01 43,122,01 43,122,01 43,122,01 43,122,01 43,122,01 43,122,01 43,122,01 43,122,01 43,122,01 43,122,01 43,122,01 43,122,01 43,122,01 43,122,01 43,122,01 43,122,01 43,122,01 43,122,01 43,122,01 43,122,01 43,122,01 43,122,01 43,122,01 43,122,01 43,122,01 43,122,01 43,122,01 43,122,01 43,122,01 43,122,01 43,122,01 43,122,01 43,122,01 43,122,01 43,122,01 43,122,01 44,122,01 44,122,01 44,122,01 45,122,01 45,122,01 45,122,01 45,122,01 45,122,01 45,122,01	000 000 000 000 000 000 000 000 000 00	20.202 (5 20.202 (5 .002 (5	2.461.97 3.462.11 3.462.11 3.462.00 2.462.00 2.462.00 2.462.40 3.462.40 3.462.40 3.462.40 3.462.40 3.462.40 3.462.40 3.462.40 3.462.00 3.462.00 3.462.00 3.462.00 3.462.00 3.462.00 3.462.00 3.462.00 3.462.00 3.462.00 3.462.00 3.462.00 3.462.00 3.462.00 3.462.00 3.462.00 3.462.00 3.462.00 3.462.00 3.462.00 3.462.00 3.462.00 3.462.00 3.462.00 3.462.00 3.462.00 3.462.00 3.462.00 3.462.00 3.462.00 3.462.00 3.462.00 3.462.00 3.462.00 3.462.00 3.462.00 3.462.00 3.462.00 3.462.00 3.462.00 3.462.00 3.462.00 3.462.00 3.462.00 3.462.00 3.462.00 3.462.00 3.462.00 3.462.00 3.462.00 3.462.00 3.462.00 3.462.00 3.462.00 3.462.00 3.462.00 3.462.00 3.462.00 3.462.00 3.462.00 3.462.00 3.462.00 3.462.00 3.462.00 3.462.00 3.462.00 3.462.00 3.462.00 3.462.00 3.462.00 3.462.00 3.462.00 3.462.00 3.462.00 3.462.00 3.462.00 3.462.00 3.462.00 3.462.00 3.462.00 3.462.00 3.462.00 3.462.00 3.462.00 3.462.00 3.462.00 3.462.00 3.462.00 3.462.00 3.462.00 3.462.00 3.462.00 3.462.00 3.462.00 3.462.00 3.462.00 3.462.00 3.462.00 3.462.00 3.462.00 3.462.00 3.462.00 3.462.00 3.462.00 3.462.00 3.462.00 3.462.00 3.462.00 3.462.00 3.462.00 3.462.00 3.462.00 3.462.00 3.462.00 3.462.00 3.462.00 3.462.00 3.462.00 3.462.00 3.462.00 3.462.00 3.462.00 3.462.00 3.462.00 3.462.00 3.462.00 3.462.00 3.462.00 3.462.00 3.462.00 3.462.00 3.462.00 3.462.00 3.462.00 3.462.00 3.462.00 3.462.00 3.462.00 3.462.00 3.462.00 3.462.00 3.462.00 3.462.00 3.462.00 3.462.00 3.462.00 3.462.00 3.462.00 3.462.00 3.462.00 3.462.00 3.462.00 3.462.00 3.462.00 3.462.00 3.462.00 3.462.00 3.462.00 3.462.00 3.462.00 3.462.00 3.462.00 3.462.00 3.462.00 3.462.00 3.462.00 3.462.00 3.462.00 3.462.00 3.462.00 3.462.00 3.462.00 3.462.00 3.462.00 3.462.00 3.462.00 3.462.00 3.462.00 3.462.00 3.462.00 3.462.00 3.462.00 3.462.00 3.462.00 3.462.00 3.462.00 3.462.00 3.462.00 3.462.00 3.462.00 3.462.	3 758 21500 3 758 21500 3 758 402 92 3 758 402 92 3 758 402 92 3 744 692 57 3 744 225 57 3 744 225 57 3 744 225 57 3 744 556 53 3 744 556 536 54 3 745 545 54 3 745 545 54 545 545 545 545 545 545 545 54						
	0201011624500 22010216200 2201021631620 2201021631620 2201021631650 20010216400 20010216400 20010216400 20010216400 20010216400 20010216400 20010216400 20010216500 20010216500 20010216500 20010216500 20010216500 20010216500 20010216500 20010216500 20010216500 20010216500 20010216500 20010216500 20010216500 20010216500 20010216500 20010216500 20010216500 20010216500 20010216500 20010216500 20010216500 20010216500 20010216500 20010216500 20010216500 20010216500 20010216500 20010216500 20010216500 20010216500 20010216500 20010216500 20010216500 20010216500 20010216500 20010216500 20010216500 20010216500 20010216500 20010216500 20010216500 20010216500 20010216500 20010216500 20010216500 20010216500 20010216500 20010216500 20010216500 20010216500 20010216500 20010216500 20010216500 20010216500 20010216500 20010216500 20010216500 20010216500 20010216500 20010216500 20010216500 20010216500 20010216500 20010216500 20010216500 20010216500 200100 200100 200100 200100 200100 200100 200100 200100 200100 200100 200100 200100 200100 200100 200100 200100 200100 200100 200100 200100 200100 200100 200100 200100 200100 200100 200100 200100 200100 200100 200100 200100 200100 200100 200100 200100 200100 200100 200100 200100 200100 200100 200100 200100 200100 200100 200100 200100 200100 200100 200100 200100 200100 200100 200100 200100 200100 200100 200100 200100 200100 200100 200100 200100 200100 200100 200100 200100 200100 200100 200100 200100 200100 200100 200100 200100 200100 200100 200100 200100 200100 200100 200100 200100 200100 200100 200100 200100 200100 200100 200100 200100 200100 200100 200100 200100 200100 200100 200100 200100 200100 200100 200100 200100 200100 200100 200100 2001000 2001000 2001000 2001000 2001000 20010000000000				4.077 783.00 4.877 783.00 4.877 783.00 4.877 783.00 4.877 783.00 4.877 783.00 4.877 785.00 4.877 785.00 4.877 785.00 4.877 785.00 4.877 785.00 4.877 785.00 4.877 785.00 4.877 784.00 4.877 784.00	100 100 100 100 100 100 100 100 100 100	22, 122, 31 41, 154, 45 43, 154, 45 43, 154, 40 43, 154, 40 43, 154, 40 43, 154, 40 43, 154, 40 43, 154, 40 43, 152, 40 43, 152, 40 43, 152, 40 43, 152, 40 43, 152, 40 43, 152, 51 43, 152, 51 43, 152, 51 43, 152, 51 44, 152, 51 44, 154, 155 45,	000 000 000 000 000 000 000 000 000 00	0 022.15 0 001.33 0 011.33 0 012.76 0 012.76 0 012.60 0 012.77 0 002.77 0 002.77 0 002.77 0 002.77 0 001.75 0 011.75 0 011.	2.461.97 2.462.01 2.462.02 2.462.00 2.462.00 2.462.40 2.462.40 1.462.45 1.462.45 1.462.45 1.462.45 2.462.45 2.462.65 2.462.65	3 738 218.00 3.738 481.73 3.738 500 95 3.738 500 95 1.746 500 95 1.						
	9201201624679 220120162051000 220120163105 220120163105 220120163105 220120163205 22012016450 22012016450 22012016450 22012016450 22012016550 22012016550 22012016550 22012016550 2201201650550				4.877.782.00 4.877.781.00 4.877.781.00 4.877.783.00 4.877.783.00 4.877.785.00 4.877.785.00 4.877.785.00 4.877.785.00 4.877.785.00 4.877.785.00 4.877.785.00 4.877.785.00 4.877.785.00 4.877.785.00 4.877.785.00	100 100 800 800 800 800 800 800 800 800	22, 422, 31 41, 158, 45 43, 158, 45 43, 159, 45 44, 159, 45 44, 159, 45 44, 159, 45 44, 159, 45 45, 159, 159, 159, 159, 159, 159, 159, 15	000 000 000 000 000 000 000 000 000 00	21.220 (1 21.23) (2 21.23)	2 461.97 3 462.21 3 462.20 2 462.20 2 462.40 2 462.45 3 462.45 3 462.45 3 462.45 2 462.57 2 462.57 2 462.67 2 462.67 2 462.07 2 462.	3 378 21820 3 378 20173 3 736 502 92 3 739 502 95 3 739 502 60 3 739 502 60 3 740 502 50 3 744 502 50 5 744 50 5 745 50 5 744 50 5 745 50 5 74						
	02010016245 FD 22010016300 PD 220100163169 220100163165 22010016300 22010016400 22010016400 2201001640 2201001640 2201001640 2201001640 2201001640 2201001640 2201001640 2201001640 2201001640 2201001640 22010016400 22010016500 22010016500 22010016500 22010016500 22010016500 22010016500 22010016500 22010016500 22010016500 22010016500 22010016500 22010016500 22010016500 22010016500 22010016500 22010016500 22010016500 22010016500 20000000000000000000000000000000000				4.877 782.00 4.877 783.00 4.877 783.00 4.877 783.00 4.877 783.00 4.877 783.00 4.877 785.00 4.877 785.00 4.877 785.00 4.877 785.00 4.877 785.00 4.877 786.00 4.877 786.00 4.877 786.00 4.877 786.00 4.877 786.00 4.877 786.00 4.877 786.00 4.877 786.00 4.877 786.00	100 100 100 100 100 100 100 100 100 100	82,022,01 81,108,41 83,758,60 83,761,61 83,761,61 83,761,61 83,751,61 83,751,61 83,751,61 83,751,61 83,752,61 83,752,75 83,752,757	0.00 0.00 0.00 0.00 0.00 0.00 0.00 0.0	0 0023.15 0 001.25 0 012.76 0 012.64 0 012.64 0 012.66 0 012.66 0 012.66 0 012.66 0 012.66 0 012.66 0 012.65 0 016.75 0 016	2.461.97 3.452.11 3.452.12 2.452.20 2.452.30 2.452.30 2.452.57 3.452.57 3.452.57 3.452.57 3.452.57 3.452.57 3.452.57 3.452.57 3.452.57 3.452.57 3.452.57 3.452.57 3.452.57 3.452.57 3.452.57 3.452.57 3.452.57 3.452.57 3.452.57 3.452.57 3.452.57 3.452.57 3.452.57 3.452.57 3.452.57 3.452.57 3.452.57 3.452.57 3.452.57 3.452.57 3.452.57 3.452.57 3.452.57 3.452.57 3.452.57 3.452.57 3.452.57 3.452.57 3.452.57 3.452.57 3.452.57 3.452.57 3.452.57 3.452.57 3.452.57 3.452.57 3.452.57 3.452.57 3.452.57 3.452.57 3.452.57 3.452.57 3.452.57 3.452.57 3.452.57 3.452.57 3.452.57 3.452.57 3.452.57 3.452.57 3.452.57 3.452.57 3.452.57 3.452.57 3.452.57 3.452.57 3.452.57 3.452.57 3.452.57 3.452.57 3.452.57 3.452.57 3.452.57 3.452.57 3.452.57 3.452.57 3.452.57 3.452.57 3.452.57 3.452.57 3.452.57 3.452.57 3.452.57 3.452.57 3.452.57 3.452.57 3.452.57 3.452.57 3.452.57 3.452.57 3.452.57 3.452.57 3.452.57 3.452.57 3.452.57 3.452.57 3.452.57 3.452.57 3.452.57 3.452.57 3.452.57 3.452.57 3.452.57 3.452.57 3.452.57 3.452.57 3.452.57 3.452.57 3.452.57 3.452.57 3.452.57 3.452.57 3.452.57 3.452.57 3.452.57 3.452.57 3.452.57 3.452.57 3.452.57 3.452.57 3.452.57 3.452.57 3.452.57 3.452.57 3.452.57 3.452.57 3.452.57 3.452.57 3.452.57 3.452.57 3.452.57 3.452.57 3.452.57 3.452.57 3.452.57 3.452.57 3.452.57 3.452.57 3.452.57 3.452.57 3.452.57 3.452.57 3.452.57 3.452.57 3.452.57 3.452.57 3.452.57 3.452.57 3.452.57 3.452.57 3.452.57 3.452.57 3.452.57 3.452.57 3.452.57 3.452.57 3.452.57 3.452.57 3.452.57 3.452.57 3.452.57 3.452.57 3.452.57 3.452.57 3.452.57 3.452.57 3.452.57 3.452.57 3.452.57 3.452.57 3.452.57 3.452.57 3.452.57 3.452.57 3.452.57 3.452.57 3.452.57 3.452.57 3.452.57 3.452.57 3.452.57 3.452.57 3.452.57 3.452.57 3.452.57 3.452.57 3.452.57 3.452.57 3.452.57 3.452.57 3.452.57 3.452.57 3.452.57 3.452.57 3.452.57 3.452.57 3.452.57 3.452.57 3.452.	3 378 21820 1.738 401 73 1.738 400 92 3.738 306 93 3.738 306 93 1.746 306 69 1.746 306 69 1.746 306 69 1.746 305 54 1.746 305 54 1.746 305 54 1.746 305 15 1.746 156 00 1.746 156 10 1.746 156 10 1.746 157 45 1.746 187 45 1.7						

Due to the effort required, these manual analyses were limited to a maximum of 4x per year

The New Way: Benchmarking with SkySpark

SkySpark automatically gets energy data from the UBC metering database. Any necessary calculations and transformations are performed continuously and in real-time. The automated process provides quick identification or errors in data. SkySpark's View Builder tools enabled quick creation of customized view to presents results in a format to meet UBC needs as shown in the view below. With SkySpark, these views are always up to date and available to the team. The result - building benchmarking is now a continuous process:



The BMS Data Warehouse – Bringing All BMS Data into SkySpark

UBC has three different approved BMS controls vendors, each with their own data archiving solution.

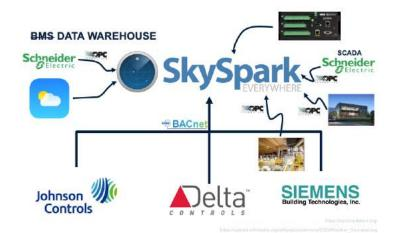
SkySpark was used to continuously synchronize *all* trendlogs from all of the BMS, to ensure no data was lost. The system is currently syncing data from ~80,000 trend logs in about 20 minutes.



Going Beyond the BMS – Moving to a Unified Data Warehouse

Based on how well it worked well for BMS data, UBC started bringing data into the system from other sources creating a unified data warehouse. Systems included:

- Utilities metering system in real-time
- Weather station on campus (forecasts & observations)
- Remote air quality station for emissions monitoring from biomass facility
- Electrical submeter SCADA system
- DES Plants' industrial controls systems

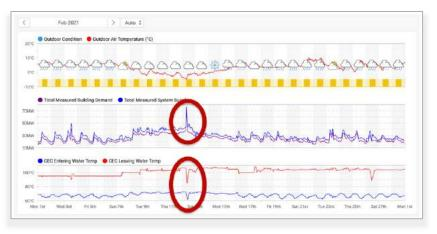


Use Case: The DES View – Bringing it All Together

One of the major advantages is that the SkySpark platform allows for easy viewing of the data from BMS alongside plant operational data and energy data. The view below shows the "Total measured building demand" which is the sum of all the individual buildings' energy meters (connected to BMS). Note that some buildings don't have connected meters, hence the constant gap.

In this example, we can clearly see that on Monday, Feb 12th, a leak in the system required that operators refilled in the morning, leading to a spike in plant power to heat all that new cold water.

Operators leave this and other highly informative views open in the control room at all times to monitor system performance.

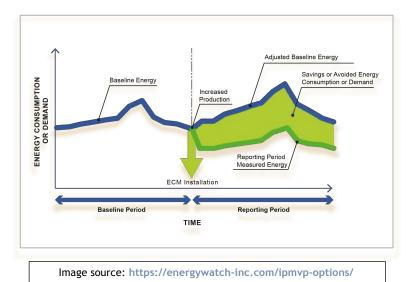


Use Case: Applying Analytics to M&V Activities

The ability to have BMS and meter data combined in a single platform dramatically streamlined the effort to perform Monitoring & Verification on projects at UBC.

- Option C (whole building) using meter data
- Option A (key parameter measurement) for most projects, e.g. before/after of fan speed after programming a static pressure reset

Option C is fairly standard in M&V, with the features available in SkySpark for storing historical data and overlaying different time periods features, option A was able to be utilized as well, providing deeper understanding of before-and-after energy use patterns.



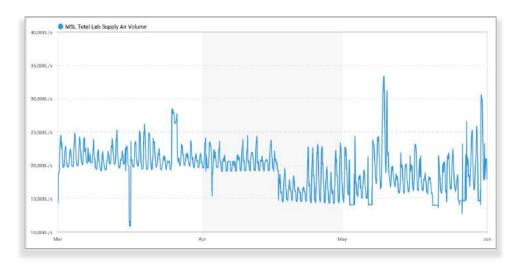
Use Case: Aircuity Lab Airflow

The UBC team installed equipment in a lab building which was desigend to help to reduce airflow rates in the lab spaces. Here again, data analysis by subject matter experts was a key part of the project. To do this level of data analysis the old-fashioned way would require downloading the BMS trends from <u>sixty-four</u> separate air valves, paste them all into excel, hope the timestamps line up, hope excel doesn't crash...

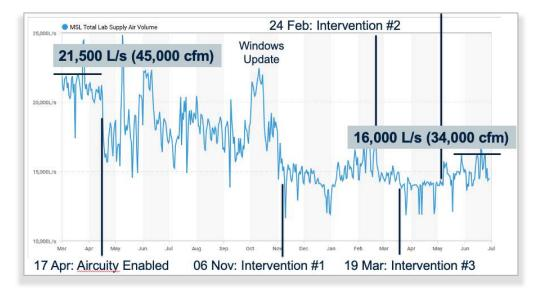
SkySpark provided a much more effective solution to view and analyze the performance of all of the lab air flows as shown below in a chart from the Historian App:

Notes if circuit 42 001 24 001 21 22 ANALES YEE 01 700 250 2004 251 254 Notes if circuit 42 001 269 261 251 254 250 256 250 256 256 256 256 256 256 256 256 256 256	tel and shmit Lac (216 SW) 2012, AUX (2017) 2012, AUX (2012) 40 G (2014) 40 G (2014) 40 G (2014) 40 H (2014)	Hender Brein Lack 2011; SW 201 JCL NACEM/CBUIL NACEM/SWE 39 SF4 Wender Brein Lack 2011; SW 201 JCL NACEM/CBUIL NACEM/SWE 2015 SWE 2015; SWE 201 JCL NACEM/SWE 2015; SWE 2015;

SkySpark easily normalized and correlated the data from the air valves (chart above), but there is still a lot to absorb. One function in SkySpark UBC transformed all of that data into something that could quickly and easily show the project's impacts. The function totalized all of the airflow values, providing a single trend (below). The result clearly showed that the reductions in airflow that were expected to be achieved with the system <u>were not being seen</u>. Tuning the control parameters eventually resulted in reducing average airflow rates by 25% resulting in significant energy and cost savings. See next image \rightarrow



SkySpark Analytics in Action at the University of British Columbia



The key point demonstrated in this example is that UBC was able to track the results of interventions and adjustments to the new system easily in SkySpark and achieve the performance expected with the investment in the airflow management system.

Using Automated Analytics to Identify Opportunities

With all BMS and energy data in SkySpark, UBC could effectively use the system to look for energy conservation opportunities. The process is still not fully automated though! All of these examples shown are based on manually looking at trends using SkySpark's data visualization tools - including both the Historian and Axon scripts to create custom data views.

Implementing analytic rules to automatically find the trends the team identifies based on their expertise is the next step. Read on \rightarrow



Use Case: MOA Reheat Valves

As part of their energy efficiency initiatives, UBC sent invested \$500k on installation of a Heat Recovery Chiller in November of 2018. SkySpark was used to analyze its performance.

What was learned: "The HRC was very sensitive to its condenserside entering water temperature. If too high, it would trip and shut off. To maximize our use of the HRC, we'd have to find ways of reducing heating loop temp." See chart below.



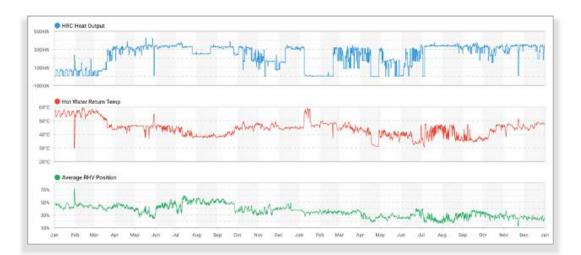


Analytic rules were written to automatically look for those specific behavior patterns resulting in "sparks" that show exactly when and where the inefficient conditions were occurring. The view below shows all terminal unit valves open greater than 90% for at least 4 continuous hours in the month of March 2019. It was found that they were actually pressure-independent valves, many of which had been undersized. The worst performing valves were replaced, and loop temperature was reduced slightly. It was found that an additional set of valves were open continuously. These were also replaced.

MOA Rev 154 WW 20-06 WW_20_06_HOV							And Address		10	ALC: NO	100
and the second											
MOA Res 124 WAV25-02 VAV_21_02_HOV		_	_								
MOA Rm 122 VAV-21-09 VAV-21-03 HOV				_		_		_			_
	-										
M0A Rei 125 VW/23-05 VW/23_05_HCV										_	
MOA Rev 220 VAV 220 VAV220 HOV	_										
MOA 8m/221 VAV 221 VAV221_HOV				_	_		_		_	_	_
M0A Rm 2218 VM-2218 VM/2218, HOV					11						
MOA RH-333 VAV-233 VAV223, HOV						_					_
MOA Res 235 WAA735 WWW35 NOV					1				100		
WOW BEN 202 WAY-212 WAY 202 PROV											
M0A 8m 245 VAV-245 VAV/245.HCV			-								
MOA Rm 2450 WW 2450 VAV24SQ_HCV							_			-	
MOA R= 245L VAV 245L VAV245L HCV								_			-
MON Des 2411, VAU 2412, VAU 2411, IU-U											

SkySpark Analytics in Action at the University of British Columbia

Based on this analysis, 31 reheat valves were replaced in six batches from March 2019 to October 2020. The HRC is now running much more effectively as can be seen in the chart below.



Today – 5 Years Into UBC's Analytics Journey

The SkySpark® analytics platform is integrated into a Continuous Optimization Program and UBC is now moving further into Automated FD&D by applying analytic rules and algorithms to automatically identify issues, faults and opportunities for savings.

"A key part of the program's success is to integrate analytics 100% into team workflow. The UBC team is comfortable using SkySpark, and it's become an invaluable part of the conservation group's efforts, generating more than **\$10 million per year in recurring savings**. It's been a clear success."

Blair Antcliffe, Energy Engineer

UBC Energy & Water Services



THE UNIVERSITY OF BRITISH COLUMBIA

SkyFoundry would like to thank UBC for providing this detailed summary of their experiences in the process of implementing a large scale SkySpark system to support their energy efficiency initiatives.

We would also like to thank Yorkland Controls for their support of the project.

Contact Yorkland at: https://www.yorkland.net/



SkySpark Analytics in Action at the University of British Columbia

Page 11

SkySpark® – Analytics for a World of Smart Device Data

The past decade has seen dramatic advances in automation systems and smart devices. From IP connected systems using a variety of standard protocols, to support for web services and xml data schemas, it is now possible to get the data produced by the wide range of devices found in today's buildings and equipment systems.

Access to this data opens up new opportunities for the creation of value-added services to help businesses reduce energy consumption and cost and to identify opportunities to enhance operations through improved control, and replacement or repair of capital equipment. Access to the data is just the first step in that journey, however. The new challenge is how to manage and derive value from the exploding amount of data available from these smart and connected devices. SkyFoundry SkySpark directly addresses this challenge.



About SkyFoundry

SkyFoundry's mission is to provide software solutions for the "Internet of Things". Areas of focus include:

- Building automation and facility management
- Energy management, utility data analytics
- Remote device and equipment monitoring
- Asset management

SkyFoundry's software helps customers derive value from their investments in smart systems. Learn more and request a demonstration at www.skyfoundry.com. analyze data to **find what matters™**.

The new frontier is to efficiently manage and



www.skyfoundry.com info@skyfoundry.com